

Miniature Pressure Sensor for Harsh Environment



Features	Applications
Available with 0,5-4,5Vdc output	Automotive - on vehicule
Operating from -40 to +140°C	Aerospace
Designed for harsh environment	Military
Large Bandwidth	Test benchs

PHE120 is designed to operate in the harshest environments, including wide operating temperature, mechanical shocks and vibrations. It is well adapted to embedded measurements, on vehicules, aircrafts, satellites, robots or missiles. With pressure ranges available from -1 up to 400 bar, absolute or gage, its all stainless steel construction makes it usable with most fluids used in industry, even corrosive ones. The PHE120 is manufactured with the ruggedized and EFE proprietary sensitive elements. Its manufacturing process, including traceable controls and special burn-in, gives the best insurance of high performance and stability in the most challenging applications. Its small package and low mass make it very adapted to application where space is at a premium.

Technical specifications		
Pressure ranges (FS)	±1bar ; -1/+2bar ; -1/+3bar ;	
	2bar ; 5bar ; 10bar ; 20bar ; 40bar ; 70bar ; 250bar ; 400bar ;	
	±14.5PSI; -14.5/+30PSI; -14.5/+40PSI;	
	30PSI; 70PSI; 150PSI; 300PSI; 500PSI; 1000PSI; 3000PSI; 5000PSI	
Туре	Absolute ; Gage	
Type (for ranges > 40 bar)	Sealed Gage	
Safe overload	150% FS	
Burst pressure	300% FS	
Power supply	5Vdc ± 10mV	
Consumption	< 10mA	
Insulation	> 1000 MOhms under 50Vdc at ambient temperature	
Output at -100%FS (only for ± range)	0.5Vdc	
Output at 0%FS (except ranges ±)	0.5Vdc	
Output at 100%FS	4.5Vdc	
Zero and sensitivity settings tolerances	±50mV	

www.efe-sensor.com

PHE123 Specifications are subject to change without notice

Revision 12346 page 1 / 5



Technical Specifications

Non linearity and hysteresis combined ±0.25% FS

Option: ±0.1% FS

Non repeatability $\pm 0.02\%$ FS typ.

Signal bandwidth 1000Hz @ -3dB

Option: Special Adjustment up to 3000Hz @ -3dB

Compensated temperature range -40 to +125°C

Option : -40 to +140°C

Operating temperature range -40 to +140°C

Combined thermal zero & sensitivity shifts ±0.02% FS/°C

Option: ±0.01% FS/°C

Constant acceleration in linear vibrations ± 0.02% FS/g (frequency 20-2000Hz, 50g max.)

Mechanical shock 100g ½ sinus 1ms

Electrical protection Protected against polarity inversion

EMC protection Compliant to EN61000

Electrical connection AWG26, Viton Jacketed Shielded Cable Ø3mm, 4 wires

Option: Miniature Receptacle 4 pins CMR-S1-E-04P

Mechanical connection M10x1-4h male ; M5x0.8-6g male

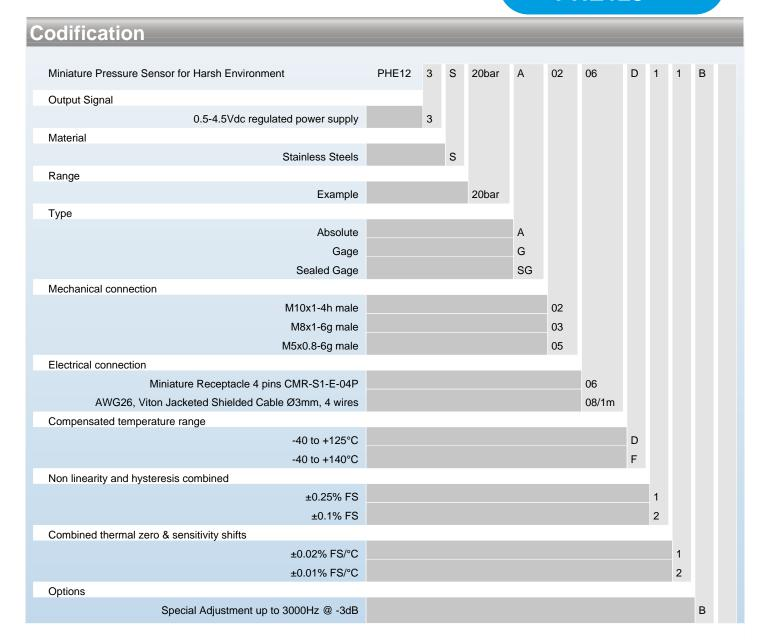
Option: M8x1-6g male

Material(s) of wetted parts Stainless Steel 316L; Stainless Steel 17-4PH; Stainless steel 15-5PH

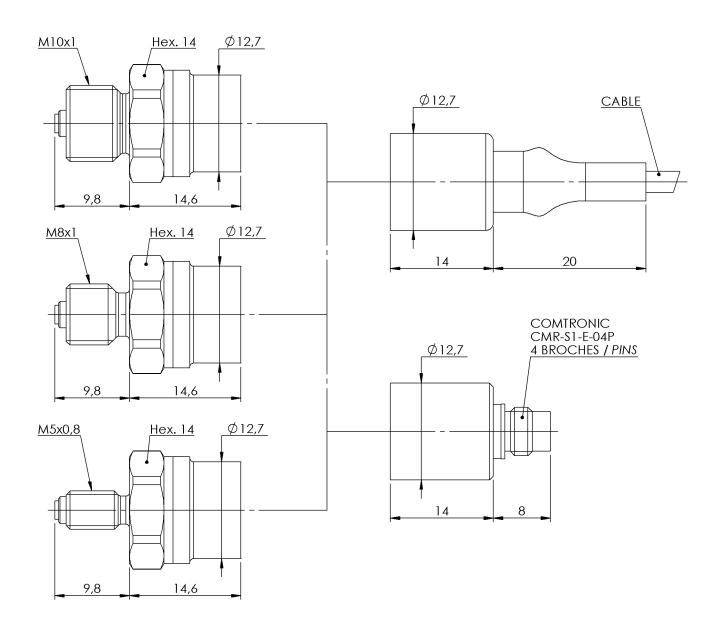
Weight 10g without cable


Enclosure protection IP65 for absolute & sealed gage version

PHE123



Dimensions PHE123

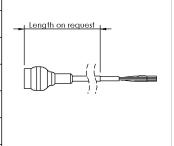




DIMENSIONS: mm

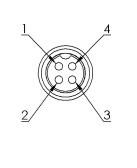


#26 AWG, 4 CONDUCTOR SHIELDED VITON CABLE		
VOLTAGE OUTPUT	CONDUCTOR	
+ EXCITATION	RED	
+ SIGNAL	GREEN / YELLOW	
NC	WHITE	
0 VOLT	BLUE / BLACK	
SENSOR HOUSING	SHIELD	





MICROTECH DR-4S-4H - 4 PINS		
VOLTAGE OUTPUT	PIN	
+ EXCITATION	PIN 1	
NC	PIN 4	
0 VOLT	PIN 2	
+ SIGNAL	PIN 3	
SENSOR HOUSING	CONNECTOR HOUSING	






E.F.E.

L'ESSOR FRANCAIS ELECTRONIQUE

16 Rue Porte a Bateaux - 27540 Ivry-la-Bataille - FRANCE

Tel: 33 (0)2 32 22 35 05 - Fax: 33 (0)2 32 36 93 08 www.efe-sensor.com - infos@efe-sensor.com



www.efe-sensor.com

PHE123 Specifications are subject to change without notice

Revision 12346 page 5 / 5

