H-SERIES

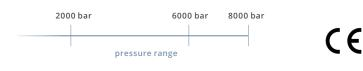


Piezoelectric High Pressure Sensor

- ✓ Highest pressure range up to 8000 bar (116000 psi)
- Ideal for fast pressure gradients i.e. shock waves
- Outstanding temperature stability
- Highest durability and reliability

The H-Series sensors are piezoelectric sensors designed to measure the most demanding dynamic pressure changes with up to 8000 bar as observed in shock waves caused by explosions or fast pressure drops in various media. The unique gallium phosphate (GaPO₄) single crystal sensing elements are characterized by superior sensitivity and linearity and are unaffected by temperature changes (no pyroelectricity). In combination with the high mechanical stiffness, the H-Series is well-suited for reliable dynamic high pressure measurements and allows for the detection of small pressure variations throughout the whole pressure range.

The front sealing housing with M10x1 mounting thread along with the clamp screw makes the sensors insensitive to different tightening torques and mounting conditions. The H-Series provides thus a versatile and easy to mount high pressure sensing solution with long term stability.



1/2

Questi prodotti sono distribuiti e supportati in Italia da:

Devices 🔪

Instrumentation Devices Srl Via Acquanera 29 - 22100 COMO (Italy) ph +39 031 525 391- fax +39 031 507 984 info@instrumentation.it - www.instrumentation.it



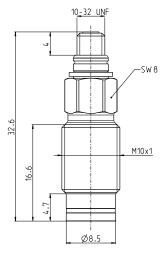
PIEZOCRYST

Specifications

Name	H-2	H-6	H-8
Operating principle	Piezoelectric based on GaPO4 (gallium phosphate) sensing elements, charge output		
Dynamic measuring range	0 2000 bar (0 29000 psi)	0 6000 bar (0 87000 psi)	0 8000 bar (0 116000 psi)
Overload pressure	2200 bar (31900 psi)	6600 bar (95700 psi)	8800 bar (127600 psi)
Sensitivity (nominal)	5.2 pC/bar (0.36 pC/psi)	3 pC/bar (0.21 pC/psi)	2.3 pC/bar (0.16 pC/psi)
Linearity	< ±1 % FSO		
Operating temperature (continuous)	-55°C 200°C (-67°F 392°F)		
Thermal sensitivity shift	± 0.02 %/°C		
Internal insulation resistance	> 10 ¹³ Ω (20°C / 68°F)		
Acceleration sensitivity (typ.)	axial ≤ 2 mbar/g (0.03 psi/g), radial ≤ 5 mbar/g (0.07 psi/g)		
Rise time	< 1 µs		
Shock resistance (axial)	25 000 g		
Natural Frequency	> 240 kHz		
Capacitance (nominal)	8 pF pole/ground		
Mounting torque	20 Nm		
Housing material	Stainless steel, hermetically welded		
Weight	~ 12 g		
Scope of Supply			
Sensor and 5 pcs sealing rings	\checkmark		
Cable	1 m Teflon™ coated with 10-32 UNF connector incl. BNC coupling		
Test record, Documentation	\checkmark		
Accessories			
Cable	0.5 10 m Teflon™ coated with M4x0.35 or 10-32 UNF connector		
Sealing rings	Sets á 10 pcs		
Mounting tool	Socket to mount sensor with attached cable in bore, torque wrench		
Other	Membrane protection, silicone grease		

Piezocryst reserves the right to change specifications and accessories without notice.

Sensor & Mount Dimensions



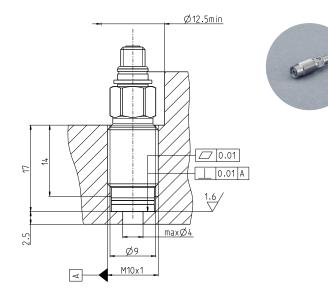
Customer support

We are reachable by phone:

+43 316 787 530

Questi prodotti sono distribuiti e supportati in Italia da:





Write us an E-Mail and we get back to you

info@piezocryst.com

Piezocryst Advanced Sensorics GmbH Hans-List-Platz 1 | A-8020 Graz Austria

2/2

Instrumentation Devices Srl Via Acquanera 29 - 22100 COMO (Italy) ph +39 031 525 391- fax +39 031 507 984 info@instrumentation.it - www.instrumentation.it